

FY21 Incarcerated **Population Report**

Numbers as of June 30, 2021

The past fiscal year has been _____ noteworthy due to the unprecedented nature of the COVID-19 pandemic. During FY21, IDOC saw an overall decrease in nearly all areas of our population except parole violators, in part due to the impact Idaho's stay-at-home order had on sentencing and supervision practices. It is expected that COVID-19 will continue to impact the IDOC population in a similar manner as observed in FY21.

For questions regarding this report, please contact:

Victoria Wilson

www.idoc.idaho.gov

Principal Research Analyst **Evaluation and Compliance** Idaho Department of Correction 1299 N Orchard Ste 110 Boise ID 83706 Phone (208) 658-2147 vwilson@idoc.idaho.gov

			Parole	
Admissions	Termer	Rider1	Violator ²	Total
New Commitments	500	799	0	1,299
Revoked Probation	700	1,130	0	1,830
Revoked Parole	1,111	0	0	1,111
Violated Parole	0	0	1,663	1,663
Failed Rider	173	0	0	173

Releases	Termer	Rider	Parole Violator	Total
To Probation	21	1,751	0	1,772
To Parole	2,222	0	446	2,668
To Rider	19	0	0	19
To Term	0	173	1,111	1,284
Successful Discharge	588	2	0	590

			Parole	
Totals	Termer	Rider	Violator	Total
Total FY21 Admissions	2,484	1,929	1,663	6,076
Total FY21 Releases	2,850	1,926	1,557	6,333
Net Admissions /Releases	-366	3	106	-257

¹Retained Jurisdiction (Rider): Individuals whom the court has retained jurisdiction over sentenced to a period of incarceration in an IDOC facility. The IDOC assesses riders to determine their needs and places them in the appropriate facilities to receive intensive programming and education. Upon completion of a rider, the court determines whether to place the resident on probation or sentence them to term.

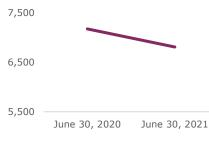
²Parole Violator: An individual who violates the conditions of their parole. This is usually a temporary status until a hearing can be conducted to determine if their parole will be reinstated or revoked.



FY21 Incarcerated Population Report

Numbers as of June 30, 2021





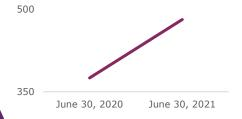
Rider Population



1,250

1,200 June 30, 2020 June 30, 2021

Parole Violator Population



Total Population

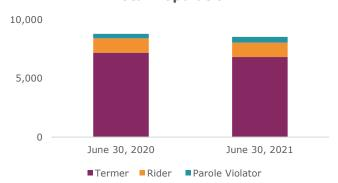
The total incarcerated population has increased 4.1% from FY17. However, there was a 2.9% decrease in the last fiscal year from 8,775 to 8,515.

The term population decreased 5.1%.

The rider population increased 0.2%.

The parole violator population increased 28.3%.

Total Population

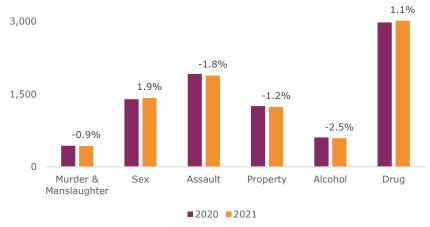




Crime Groups

Of the total incarcerated population, 35.1% were sentenced on drug charges. The total number of drug charges has increased 1.1% in the last fiscal year. Alcohol crimes saw the greatest change, with a decrease of 2.5%.

Crime Groups

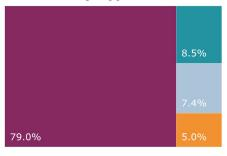




FY21 Incarcerated Population Report

Numbers as of June 30, 2021

Facility Type - 2020



Prisons

Reentry Centers

Contract Beds

County Jails

Facility Type - 2021

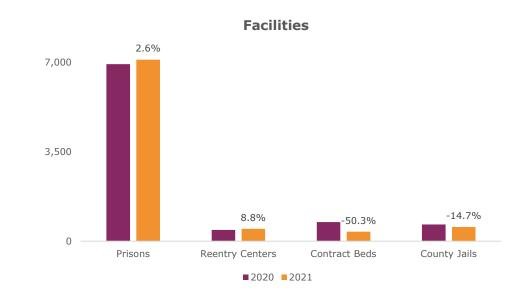


爾 Facility Type

Of the total incarcerated population, 83.4% were held in IDOC prisons. The prison population has increased 2.6% in the last fiscal year, and the reentry center population has increased 8.8%. Conversely, reliance on contract beds and jails decreased, with the contract bed population decreasing 50.3% and the county jail population decreasing 14.7%.

Facility Type - 2020	Termer	Rider	Parole Violator
Prisons	5,633	1,146	150
Reentry Centers	443	0	0
Contract Beds	716	8	26
County Jails	384	70	199
Total	7,176	1,224	375

Facility Type - 2021	Termer	Rider	Parole Violator
Prisons	5,762	1,146	198
Reentry Centers	482	0	0
Contract Beds	373	0	0
County Jails	193	81	283
Total	6,810	1,227	481

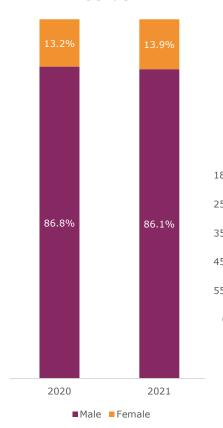




FY21 Incarcerated Population Report

Numbers as of June 30, 2021

Gender

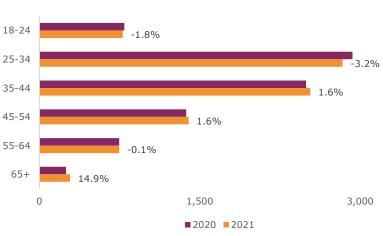


iiii Demographics

Of the total incarcerated population, 86.1% were male. The male population decreased 1.5% in the last fiscal year. The female population increased 4.4%.

Of the total incarcerated population, 33.1% were aged between 25 and 34. The total number of incarcerated individuals aged between 25 and 34 has decreased 3.2% in the last fiscal year. Individuals aged 65 or older saw the greatest change, with an increase of 14.9%.

Age



Of the total incarcerated population, 73.2% were white. The white population has decreased 1.3% in the last fiscal year. Of the remaining individuals with a known race/ethnicity, Black individuals saw the greatest change, with a decrease of 10.9%.

Race/Ethnicity

