
# IDAHO DEPARTMENT OF CORRECTION

## STANDARD REPORT



JULY 2016

The Idaho Department of Correction Standard Report: July 2016 Snapshot contains a monthly overview of incarceration and community supervision offenders.



## TABLE & CONTENTS

## Section 1: Incarceration Overview

1.1	Admissions and Releases	Page 3
	, tarribbiorib arra receases	7

1.2	Monthly Population Change	Page 4
1 • 4	monerny i oparation change	_ 566 -

1.3	By Crime Group	Page 4
ا ر··	,	O

1.4 By Institution and Legal Status	Page 5-6
-------------------------------------	----------

1.5	By Demographics	Page 7
·・・ノ	- ) - 0 G P 0	I ago .

## Section 2: Community Corrections Overview

2.1	Admissions and Releases	Page 8
-----	-------------------------	--------

2.2	Monthly Population Change	Page 9
-----	---------------------------	--------

2.3	By Crime Group	Page 9
-----	----------------	--------

2.4	By District and Legal Status	Page 10

## Section 3: Terms and Definitions

Glossary Page 12-13

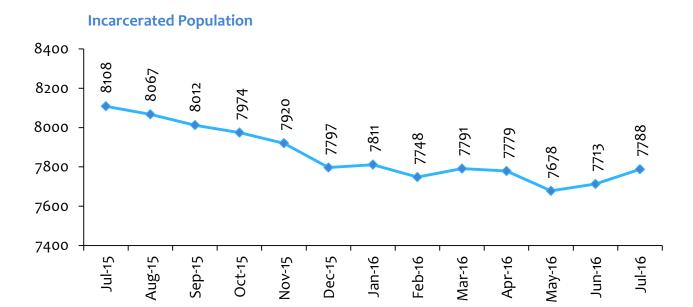
## **SECTION 1: INCARCERATION OVERVIEW**

## 1.1 Admissions and Releases

Incarcerated Offender Admissions	Termer	Rider	Parole Violator	Total
Beginning Count as of July 1, 2016	6105	1134	474	7713
New Commitments	30	91	0	121
Revoked Probation	63	79	0	142
Revoked Parole	27	0	0	27
Failed Rider	13	0	0	13
Violated Parole	0	0	164	164
From Other Status	0	1	0	1
Total	133	171	164	468
Incarcerated Offender Releases	Termer	Rider	Parole Violator	Total
To Parole	147	0	109	256
To Probation	0	93	0	93
To Retained Jurisdiction (Rider)	1	0	0	1
To Term Incarceration	0	13	27	40
To Other Status	0	0	0	0
Discharged	39	0	1	40
Total	187	106	137	430
Net Admissions/Releases	Termer	Rider	Parole Violator	Total
Net Admissions/Releases	-54	65	27	38
Ending Count	6051	1199	501	7751
Offenders in Transition*	15	35	-13	37
Net Ending Count as of August 1, 2016	6066	1234	488	7788

<sup>\*</sup>Offenders in Transition is an inherent "lag time" in offender movement that may take a few days to be reflected in the data offender management system.

## 1.2 Monthly Population Change



## 1.3 Distribution by Crime Group

Crime Group	Term	% Term	Rider	% Rider	Violator	% Violator	Total	% Total
Murder/ Man	457	7.5%	5	0.4%	2	0.4%	464	6.0%
Sex	1524	25.1%	70	5.7%	62	12.7%	1656	21.3%
Assault	1619	26.7%	267	21.6%	149	30.5%	2035	26.1%
Property	1173	19.3%	352	28.5%	146	29.9%	1671	21.5%
Alcohol	244	4.0%	74	6.0%	18	3.7%	336	4.3%
Drug	1046	17.2%	462	37.4%	111	22.7%	1619	20.8%
Pending*	3	0.0%	4	0.3%	0	0.0%	7	0.1%
Total	6066	100%	1234	100%	488	100%	7788	100%
Percentage	77.9%		15.8%		6.3%		100%	

<sup>\*</sup>Pending count reflects the incarcerated offenders waiting to be adjudicated for a new crime or the data has not yet been updated in the data management system.

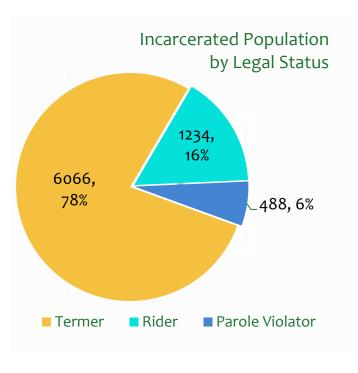
## 1.4 Distribution by Institution and Legal Status

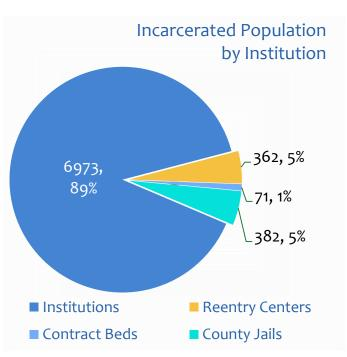
Institutions	Term	Rider	Violator	Total	% Total
IMSI (Male Offenders): Idaho Maximum Security Institution	503	0	2	505	6.5%
ISCI (Male Offenders): Idaho State Correctional Institution	1234	136	71	1441	18.5%
SICI (Male Offenders): South Idaho Correctional Institution	564	0	0	564	7.2%
ICIO (Male Offenders): Idaho Correctional Institution – Orofino	560	14	0	574	7.4%
NICI (Male Offenders): North Idaho Correctional Institution	0	407	0	407	5.2%
SAWC (Male Offenders): St. Anthony Work Camp	236	0	0	236	3.0%
ISCC (Male Offenders): Idaho State Correctional Center	2061	0	56	2117	27.2%
<b>SBWCC</b> (Female Offenders): South Boise Women's Correctional Center	119	155	16	290	3.7%
CAPP (Contract - Male Offenders): Correctional Alternative Placement Program	24	315	93	432	5.5%
PRC-SICI (Female Riders): Pre-Release Center	1	102	0	103	1.3%
PWCC (Female Offenders): Pocatello Women's Correctional Center	261	32	11	304	3.9%
Reentry Centers	Term	Rider	Violator	Total	% Total
CRC Nampa (Male Offenders): Community Reentry Center	82	0	0	82	1.1%
CRC Idaho Falls (Male Offenders): Community Reentry Center	83	0	0	83	1.1%
CRC Treasure Valley (Male Offenders): Community Reentry Center	97	0	0	97	1.2%
CRC East Boise (Female Offenders): Community Reentry Center	100	0	0	100	1.3%

Contract Beds	Term	Rider	Violator	Total	% Total
<b>Bonneville Contract</b> (Contract – County Jail): Bonneville Contract Beds	23	6	42	71	0.9%

County Jails	Term	Rider	Violator	Total	% Total
County Jails	118	67	197	382	4.9%

Total Distribution By Institution and Legal Status	Term	Rider	Violator	Total	% Total
<b>Total</b> (By Institution & Legal Status): Institutions + Contract Beds + Reentry Centers + County Jails	6066	1234	488	7788	100%





## 1.5 Distribution by Demographics

Age Range	Term	% Term	Rider	% Rider	Violator	% Violator	Total	% Total
Under 18	0	0.0%	0	0.0%	0	0.0%	0	0.0%
18-24	633	10.4%	329	26.7%	28	5.7%	990	12.7%
25-34	2015	33.2%	480	38.9%	213	43.6%	2708	34.8%
35-44	1584	26.1%	286	23.2%	144	29.5%	2014	25.9%
45-54	1072	17.7%	97	7.9%	76	15.6%	1245	16.0%
55-64	561	9.2%	39	3.2%	26	5.3%	626	8.0%
Ages 65+	201	3.3%	3	0.2%	1	0.2%	205	2.6%
Total	6066	100%	1234	100%	488	100%	7788	100%

Ethnicity	Term	% Term	Rider	% Rider	Violator	% Violator	Total	% Total
Asian	26	0.4%	2	0.2%	2	0.4%	30	0.4%
Black	160	2.6%	22	1.8%	18	3.7%	200	2.6%
Hispanic	1021	16.8%	158	12.8%	67	13.7%	1246	16.0%
Indian	230	3.8%	40	3.2%	16	3.3%	286	3.7%
Other	62	1.0%	6	0.5%	4	0.8%	72	0.9%
Unknown	74	1.2%	31	2.5%	2	0.4%	107	1.4%
White	4493	74.1%	975	79.0%	379	77.7%	5847	75.1%
Total	6066	100%	1234	100%	488	100%	7788	100%

Gender	Term	% Term	Rider	% Rider	Violator	% Violator	Total	% Total
Females	555	9.1%	329	26.7%	74	15.2%	958	12.3%
Males	5511	90.9%	905	73.3%	414	84.8%	6830	87.7%
Total	6066	100%	1234	100%	488	100%	7788	100%

## **SECTION 2: COMMUNITY OVERVIEW**

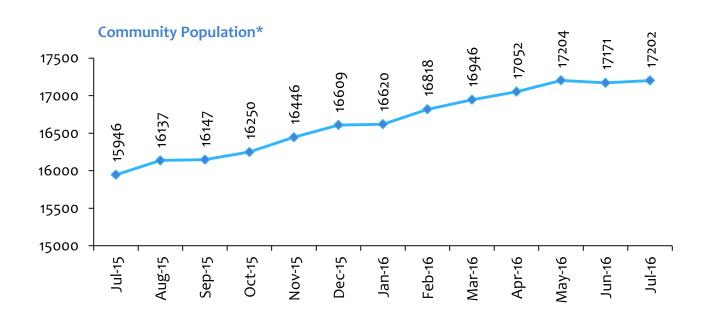
## 2.1 Admissions and Releases

Community Offender Admissions	Parole	Probation	Total
Beginning Count as of July 1, 2016	4168	11173	15341
New Commitments	O	237	237
Successful Rider	0	93	93
Paroled (New)	147	0	147
Reinstated Parole	109	0	109
From Other Status	0	0	0
Total	256	330	586
Community Offender Releases	Parole	Probation	Total
To Probation or Parole	0	0	0
To Parole Violator	164	0	164
To Retained Jurisdiction (Rider)	O	79	79
To Term Incarceration	0	63	63
Discharged	63	218	281
Total	227	360	587
Net Admissions/Releases	Parole	Probation	Total
Net Admissions/Releases	29	-30	-1
Gross Ending District Count	4197	11143	15340
Offenders in Transition*	30	-19	11
Net Ending District Count	4227	11124	15351
Interstate Compact **	599	1252	1851
Net Ending Count as of August 1, 2016 (including Interstate Compact)	4826	12376	17202

<sup>\*</sup>Offenders in Transition is an inherent "lag time" in offender movement that may take a few days to be reflected in the data offender management system.

<sup>\*\*</sup>Interstate Compact represents Idaho probationers and parolees who are completing their sentence in another state, but are monitored by Idaho.

## 2.2 Monthly Population Change



## 2.3 Distribution by Crime Group

Crime Group	Probation	% Probation	Parole	% Parole	Total	% Total
Murder/ Man	50	0.4%	145	3.0%	195	1.1%
Sex	687	5.6%	767	15.9%	1454	8.5%
Assault	2158	17.4%	1217	25.2%	3375	19.6%
Property	3436	27.8%	1291	26.8%	4727	27.5%
Alcohol	1726	13.9%	315	6.5%	2041	11.9%
Drug	4098	33.1%	1089	22.6%	5187	30.2%
Pending**	221	1.8%	2	0.0%	223	1.3%
Total	12376	100%	4826	100%	17202	100%
Percentage	71.9%		28.1%		100%	

<sup>\*</sup>Monthly Community Population Change reflects the ending caseload including Interstate Compact offenders.

<sup>\*\*</sup>Pending Count reflects the community offenders that have not yet been adjudicated or the data has not yet been updated in the data management system.

## 2.4 Distribution by District and Legal Status

District/Legal Status	Probation	% Probation	Parole	% Parole	Total	% Total
<b>District o:</b> Limited Supervision Unit	1521	12.3%	609	12.6%	2130	12.4%
District 1: Coeur d'Alene	1613	13.0%	267	5.5%	1880	10.9%
District 2: Lewiston	506	4.1%	113	2.3%	619	3.6%
District 3: Caldwell	1934	15.6%	640	13.3%	2574	15.0%
District 4: Boise	2411	19.5%	1570	32.5%	3981	23.1%
District 5: Twin Falls	1305	10.5%	463	9.6%	1768	10.3%
District 6: Pocatello	771	6.2%	186	3.9%	957	5.6%
District 7: Idaho Falls	1063	8.6%	379	7.9%	1442	8.4%
+ Interstate Compact	1252	10.1%	599	12.4%	1851	10.8%
Total	12376	100%	4826	100%	17202	100%

## 2.5 Distribution by Demographics

Age Distribution	Probation	% Probation	Parole	% Parole	Total	% Total
Under 18	1	0.0%	0	0.0%	1	0.0%
Ages 18-24	1840	14.9%	174	3.6%	2014	11.7%
Ages 25-34	4476	36.2%	1542	32.0%	6018	35.0%
Ages 35-44	3125	25.3%	1383	28.7%	4508	26.2%
Ages 45-54	1936	15.6%	1086	22.5%	3022	17.6%
Ages 55-64	812	6.6%	525	10.9%	1337	7.8%
Ages 65+	186	1.5%	116	2.4%	302	1.8%
Total	12376	100%	4826	100%	17202	100%

Ethnicity Distribution	Probation	% Probation	Parole	% Parole	Total	% Total
Asian	69	0.6%	37	0.8%	106	0.6%
Black	234	1.9%	157	3.3%	391	2.3%
Hispanic	1298	10.5%	582	12.1%	1880	10.9%
Indian	299	2.4%	124	2.6%	423	2.5%
Other	106	0.9%	45	0.9%	151	0.9%
Unknown	1310	10.6%	77	1.6%	1387	8.1%
White	9060	73.2%	3804	78.8%	12864	74.8%
Total	12376	100%	4826	100%	17202	100%

Gender Distribution	Probation	% Probation	Parole	% Parole	Total	% Total
Females	3568	28.8%	779	16.1%	4347	25.3%
Males	8808	71.2%	4047	83.9%	12855	74.7%
Total	12376	100%	4826	100%	17202	100%

## **SECTION 3: TERMS AND DEFINITIONS**

## 3.1 Glossary

- 1. Admission: An offender who has been committed by the courts to the Idaho Department of Correction. The offender may enter the department's jurisdiction in Probation, Rider, or Term Status. A subsequent change from Probation or Rider to Term is also typically referred to as an admission to Term.
- 2. Civil Commitment: A form of confinement for offenders who are mentally ill, incompetent, alcohol or drug addicted, as contrasted with the criminal commitment for their sentence. Since they represent a per diem obligation to the Idaho Department of Correction, they are grouped with Term offenders.
- Discharged Offender: Offenders whose court commitment is satisfied or who die while under the jurisdiction of the Idaho Department of Correction. Offenders may be discharged from Parole, Probation, Rider, Term or Parole Violator status.
- 4. Incarcerated: Offenders whose court commitment is satisfied or who die while under the jurisdiction of the Idaho Department of Correction. Offenders may be discharged from Parole, Probation, Rider, Term or Parole Violator status.
- 5. New Commitment: An offender who has been committed by the courts to the Idaho Department of Correction for the first time or after satisfying a previous court commitment has been committed for a new crime. They may enter a Probation, Rider, or Term status.
- 6. Non-Idaho Offender: An offender who is sentenced by a jurisdiction other than Idaho, but is housed by the Idaho Department of Correction for security reasons. Since they represent a per diem obligation to the Idaho Department of Correction, they are grouped with Term offenders.
- 7. Parole Violator: An offender who has been placed on parole and then violates the conditions of their parole. Parole Violator status is usually temporary status until a hearing can be conducted to determine if the offender will be returned to Term or Parole status.

- 8. Paroled Offender: An offender that the parole commission has decided to place in society after serving a portion of their sentence. They are supervised by a Parole Officer for the remainder of their court commitment. The offender's status is changed from Term to Parole.
- Probation: An offender that the courts have decided to allow to service their sentence while living in society. They are not incarcerated, but are supervised by a Probation Officer until their court commitment is satisfied.
- 10. Reinstated Parole: An offender who violated their parole and the Parole Commission subsequently decided to reinstate them in Parole status instead of returning them to prison.
- 11. Revoked Parole: An offender who, while on parole, violates the conditions of their parole and is placed back in prison by the Parole Commission. Their status changes back to Term.
- 12. Revoked Probation: An offender who, while serving probation, violates the conditions of their probation and the court changes their sentence to incarceration. The offender's status changes from Probation to Term, or sometimes Rider.
- 13. Retained Jurisdiction/Rider Incarcerated (Rider): An offender committed to an Idaho Department of Correction Rider program. The courts will retain jurisdiction of this offender until the completion of the Rider program. The courts will subsequently determine whether to place this offender on Probation or Term status or to withhold judgment.
- 14. Term: An offender who the courts or the Parole Commission has committed to one of the state prisons.

## **Questions?**

Vicky Calderón, Principal Research Analyst

Idaho Department of Correction

**Evaluation and Compliance**